Texas Health Resources — Collin Region

Texas Health Hospital Frisco





Table of Contents

Executive Summary	5
Introduction & Purpose	3
Acknowledgements	3
Letter from Our CEO	3
Regional Leadership Councils	4
Consultants	4
Introduction	5
Texas Health Resources Health System	5
Collin Region of Texas Health Resources	6
Facility Description	6
Impact Since Last CHNA	7
Community Feedback	10
Methodology	11
Overview	11
Building on 2019 CHNA Process	
Overview of ZIP Code Reassessment	12
CHNA Process and Texas Health ZIP Code Prioritization	
Collin Region ZIP Codes Prioritization	
Health Equity Index	13
Demographics	14
Population	15
Age	15
Race/Ethnicity	
Language	17
Social and Economic Determinants of Health	18
Income	19
Poverty	
Food Insecurity	
Unemployment	
Education	
Transportation	
Primary Methodology	
Community Key Informant Interviews	
Community Focus Groups	
Listening Session	24

Prioritization Process	25
Initial ZIP Code Prioritization	
Prioritization Results	
Prioritization to Final ZIP Codes and Health Priorities	26
Health Priority Areas	26
Data Limitations	20
Opportunities for On-Going Work and Future Impact	30
Solutions	31
Disparities and Barriers	31
COVID-19 Snapshot	32
Looking Ahead	34
Conclusion	35
Appendices	36



Executive Summary

Introduction & Purpose

Texas Health Resources is pleased to present its 2022 Community Health Needs Assessment (CHNA) for the Collin Region in the Dallas/Fort Worth area. This CHNA report provides an overview of the process and methods used to identify and prioritize significant health needs across the Collin Region's service area, as federally required by the Affordable Care Act.

The purpose of this CHNA is to offer a deeper understanding of the health needs across the region and guide Texas Health planning efforts to address needs in actionable ways and with community engagement. Findings from this report will be used to identify and develop efforts to address disparities, improve health outcomes, and focus on social determinants of health in order to improve the health and quality of life of residents in the community.

Acknowledgements

The development of Texas Health's CHNA was a collective approach that included Texas Health employees, community-serving organizations, and community members from within areas of focus that gave us input and knowledge of issues and solutions and those who share our commitment to improve health and quality of life. The 2022 CHNA planning effort pushed Texas Health beyond our traditional primary service area in an effort to directly impact prioritized health needs in areas of the community with greatest health needs. This is an integral step to ensure our ability to understand the needs of the community and develop programs and services that will positively impact the health and well-being of those we serve.

Letter from Our CEO

Improving the health and well-being of our communities is a journey, not a race.

Texas Health develops a CHNA every three years to help us build programs that meet the specific needs of our communities. We collect data through key informant interviews, which included in-depth interviews with community leaders and residents, and focus groups to obtain a better understanding of the community needs.

Behavioral health, chronic disease, access to health services, and health care navigation and literacy continue to be prevailing issues in the communities served by Texas Health.

That's why instead of turning our focus elsewhere, we're diving deeper into these issues to address the health disparities and social and environmental conditions that affect overall health and well-being.


In this report, we're going to share our approach to how we have moved towards addressing challenges by focusing on solutions.

You'll see the prevailing issues we've identified in various communities such as depression, high blood pressure and lack of health insurance. We've also explored the social determinants driving those negative health outcomes, such as isolation, lack of public transportation and access to healthy food.

The 2022 CHNA report highlights the community voice and represents our vision — partnering with you for a lifetime of health and well-being. Because we believe that collaboration is at the core of every solution.

By working together, we continue to make a difference.

Sincerely,



Barclay Berdan, FACHE, Chief Executive Officer, Texas Health Resources



Brett Lee, PhD, FACHE President/CEO

Regional Leadership Councils

Texas Health Community Impact Leadership Councils represent five unique regions in the Texas Health service area; Collin, Dallas/Rockwall, Denton/Wise, Tarrant/Parker, and Southern (Ellis, Erath, Hood, Johnson, and Kaufman counties). The Texas Health Community Impact Leadership Councils are comprised of community leaders responsible for recommending outcome-driven programs and collaborations. The Texas Community Impact Board was created to serve as a system-wide strategic advisory group as well as a fiduciary board, who in 2022 was responsible for allocating \$8 million dollars across all five regions. In the Collin Region, \$1.2 million was allocated.

Texas Health Community Impact brings together agencies from different sectors — education, healthcare, government, grassroots organizations and others — to make measurable change in communities where social determinants of health contribute to poor overall health. These investments are designed to improve the health of the most vulnerable and underserved. Efforts are currently focused on connecting people to appropriate resources that help address behavioral health and food insecurity, which the pandemic exacerbated. The Texas Health Community Impact Board allocates funding to the Leadership Councils based on the regional strategic plans. The Texas Health Community Impact Leadership Councils award the grants to specific projects.


The following organizations are represented on the Texas Health Community Impact Collin Leadership Council for the Collin Region. These organizations were actively engaged in the prioritization process for the region.

- Collin County Commissioner
- Junior League of Collin
- Collin College
- Southern Methodist University
- Independent Financial
- City of Plano

- McKinney Sheriff
 Department
- Toyota
- Stonebridge United Methodist Church
- Paul Quinn College
- First Baptist Church
- City of McKinney

Consultants

Texas Health commissioned Conduent Healthy Communities Institute (HCI) to support report preparation for its 2022 CHNA. HCI works with clients across the nation to drive community health outcomes by assessing needs, developing focused strategies, identifying appropriate intervention programs, establishing monitoring systems, and implementing performance evaluation processes. To learn more about Conduent Healthy Communities Institute, please visit https://www.conduent.com/community-populationhealth. The following HCI team members were involved in the development of this report: Eileen Aguilar, MS - Public Health Consultant: Margaret Mysz - MPH -Community Data Analyst; Olivia Dunn – Community Data Analyst; Samreen Fathima, MPH – Research Associate: Clarice Pan – Research Assistant, Gautami Shikare, Research Assistant, MPH and Dari Goldman. MPH – Senior Project Specialist.



Introduction

Texas Health Resources Health System

Texas Health Resources is a faithbased, nonprofit health system that cares for more patients in North Texas than any other provider.

With a service area that consists of 16 counties and more than 7 million people, the system is committed to providing quality, coordinated care through its Texas Health Physicians Group and 29 hospital locations under the banners of Texas Health Presbyterian, Texas Health Arlington Memorial, Texas Health Harris Methodist, and Texas Health Huguley. Texas Health access points and services, ranging from acute-care hospitals and trauma centers to outpatient facilities and home health and preventive services, provide the full continuum of care for all stages of life. The system has more than 4,100 licensed hospital beds, 6,200 physicians with active staff privileges and more than 25,000 employees. For more information about Texas Health, call 1-877-THR-WELL, or visit www.TexasHealth.org.

Mission

To improve the health of the people in the communities we serve.

Vision

To partner with you for a lifetime of health and well-being.

Values

- Respect Respecting the dignity of all persons, fostering a corporate culture characterized by teamwork, diversity and empowerment.
- *Integrity* Conduct corporate and personal lives with integrity; relationships based on loyalty, fairness, truthfulness and trustworthiness.
- Compassion Sensitivity to the whole person, reflective of God's compassion and love, with particular concern for the poor.
- Excellence Continuously improving the quality of service through education, research, competent and innovative personnel, effective leadership and responsible stewardship of resources.

Texas Health is moving beyond episodic sick care, by focusing on anticipating communities' needs and offering affordable and personalized products and experiences as the organization seeks to meet consumers' health and well-being needs for their lifetime. Texas Health has elevated the needs and preferences of consumers as the unifying voice that focuses every aspect of the organization.



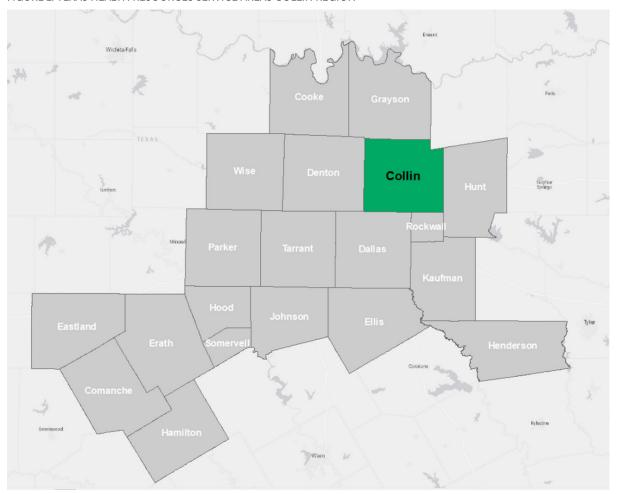
Collin Region of Texas Health Resources

Collin County¹ is located in the north central part of Texas that is part of the Dallas, Fort Worth, Arlington, Texas Metropolitan Area. McKinney serves as the county seat to a county population of approximately 1,109,462 citizens according to the 2021 U.S. Census Record, a population increase of 41.8 percent since the 2020 Census². Collin County is 866 square miles of which 841 square miles is land and 45 square miles is covered by water.

The map in Figure 1 highlights the Collin Region among the other counties that fall into the Texas Health service area.

- 1. Collin County Texas, (2022). Collin County Government. Collincountytx.gov
- 2. https://www.census.gov/quickfacts/collincountytexas

FIGURE 1. TEXAS HEALTH RESOURCES SERVICE AREAS COLLIN REGION



Facility Description

Texas Health Frisco

Built in collaboration with UT Southwestern, Texas Health Frisco has everything you would anticipate from an advanced medical center. The open medical staff includes community physicians as well as physicians from the UT Southwestern faculty. In a unique partnership, patients can experience world class specialty care in a user-friendly, community hospital setting. The health care campus includes Texas Health Hospital Frisco, a 325,000-squarefoot, 73-bed acute care hospital, UT Southwestern Medical Center at Frisco, a 120,000-square-foot medical office building that will house a multispecialty clinic, along with a multilevel parking garage. The campus also includes many amenities, including a walking path, an Ascension Coffee Bar, a café and comfortable indoor and outdoor areas designed to promote relaxation and a sense of family.



Impact Since Last CHNA

The CHNA process should be viewed as a three-year cycle. An important part of that cycle is revisiting the progress made on priority topics from previous CHNAs. By reviewing the actions taken to address priority areas and evaluating the impact of these actions in the community, an organization can better focus and target its efforts during the next CHNA cycle.

The previous Texas Health CHNA was conducted in 2019. The priority areas were:

- Awareness, Health Literacy and Navigation
- Behavioral Health
- Chronic Disease

Texas Health built upon efforts from the 2019 CHNA to directly target communities and populations who disproportionally experience the prioritized health challenges identified above. Of the activities implemented, the most notable are detailed on the next page.



Behavioral Health

• Texas Health Community Impact: In 2019. Texas Health Resources launched the Texas Health Community Impact initiative to address behavioral health issues and the barriers to social determinants of health for individuals residing in Texas Health designated high-need ZIP codes. Through this initiative. Texas Health has awarded over \$10M to community-based organizations to date. The aim of this Texas Health initiative is to advance the prevention and management of social, physical, and behavioral health in underserved communities, with the goal of reducing health disparities and improving health equity. The initiative calls on agencies from different sectors — education, health care, government, grassroots organizations, and others — to unite against the CHNA identified health and social issues.

Chronic Disease Prevention and Management

• Evidence Based Programs - Chronic Disease Self-Management Program (CDSMP); Diabetes Self-Management Program (DSMP); Chronic Pain Self-Management Program (CPSMP) and A Matter of Balance (AMOB): Texas Health began offering the Evidence Based Programs in 2013, in collaboration with local community partners to address the chronic disease prevention and management priority identified in the CHNA. These nationally recognized programs enable participants to build the self-confidence and motivation they need to manage the challenges of living with a chronic disease. Participants are adults experiencing chronic health conditions such as hypertension, arthritis, heart disease, stroke, lung disease, and diabetes. Initially, the program workshops were exclusively in-person; however, telephonic, virtual, and guided self-study formats were adopted in 2020 to maintain safe distancing due to the onset of the COVID-19 pandemic. These formats continued to be the most prevalent in 2021, due to the ongoing COVID-19 pandemic. With the assistance of the local Area Agencies on Aging, eight CDSMP workshops and 18 CDSMP guided self-study formats; 15 DSMP

workshops and 12 DSMP guided self-study formats; six CPSMP workshops and four CPSMP guided self-study; and 17 AMOB workshops were offered to community members.

• Clinic Connect: Historically, Texas Health has funded the work of local community health clinics in our mission to improve the health of the people in the communities we serve. In 2016, Texas Health launched Clinic Connect, a streamlined process for receiving and evaluating funding requests from clinics that reach vulnerable populations and serve as outpatient resources for our acute care hospitals. The goal of Clinic Connect is to create a collaborative relationship with local non-profit community-based clinics by providing financial support, educational opportunities, information sharing, and expanded services to improve healthcare access and quality for underserved, vulnerable populations. Clinics receiving funds are required to report on specific process and outcome measures, including percentage of diabetic patients whose A1c levels are less than nine percent and the percentage of patients with blood pressure under control. Texas Health awarded over \$350,000 to community clinics across the Metroplex in 2021.

• Wellness for Life — Mobile Health Program:

The Wellness for Life mobile health teams deliver preventive and chronic disease management services traveling across the greater Dallas-Fort/ Worth (DFW) area to reach medically underserved communities. The team of family nurse practitioners, registered nurses, community health workers and mammography technologists provide prevention and early detection services, and teach evidence-based practices in partnership with community-based health clinics and organizations. Utilizing state-of-the-art mobile health vehicles, the medical team delivers essential healthcare services at churches, schools, grocery stores, community centers and public parks. The ethnically and culturally diverse health care team creates a welcoming environment which fosters trusting relationships. In 2021, Texas Health improved access to care by delivering the following healthcare services to community members: 10,882 COVID-19

vaccine doses, 1,772 screening mammograms, 177 cervical exams, and 68 colon kits.

• Healthy Education Lifestyle Program (HELP):

The Healthy Education Lifestyle Program (HELP) is an innovative way of delivering diabetes and hypertension management for uninsured populations. Every HELP visit is comprised of three key components: an individual visit with a mid-level practitioner, including necessary lab testing; an education session by the nurse to increase health literacy; and social determinants of health support. HELP provides program participants with ongoing health coaching and education resources to support patients learning to effectively manage their chronic disease and to encourage them to take an active role in reducing the negative toll their chronic conditions will otherwise take on their lives. The monthly office visits ensure those who are uninsured gain access to lab tests and medications necessary to help them effectively self-manage their disease. HELP has seen impressive results, including improvement in individual bio-metric scores. In 2021, HELP was able to serve 1,475 individuals across the system.



Awareness, Health Literacy, and Navigation

- Health to Housing Program: A Pathway to Healing Collaborative: In partnership with Austin Street Center and City Square Housing, Texas Health launched the Health to Housing program in September 2020 to provide medical respite care to homeless adults discharged from Texas Health Dallas (THD). Using a three-pronged approach, patients receive medical services such as medication management, wound care, blood pressure screening, physical therapy; case management services such as job training, connection to supplemental benefits; and appropriate housing solutions. Since launching in September 2020, the Health to Housing program has served over 57 homeless individuals
- YES Dallas: The YES Dallas Initiative is a truly collaborative project aimed at reducing the barriers to physical activity by providing middle school age children in the Pleasant Grove community of Dallas with sports and nutritional resources to promote health and overall wellness. Texas Health and collaborators will increase the participation of at least 130 socio-economically disadvantaged youth in sports. The grant provides access to nutrition education, physical literacy resources, athletic training, and community education both in-person and virtually. To date this program has served over 99 adolescents.
- Texas Health Community Vaccination Program:

Texas Health Community COVID-19 Vaccination launched in January 2021 in response to Texas Health's aim to provide equitable care with the understanding that the individuals in medically underserved communities may have limited access to the COVID-19 Vaccine. The Mobile Health team included COVID-19 vaccination in its services. Partnering with approximately 74 community-based organizations, and with grant support from the Communities Foundation of Texas (CFT) and the Health Resources and Services Administration (HRSA). Texas Health administered 10.878 COVID-19 Vaccines to 6.013 individuals across 210 community clinics, in addition to educating 6,310 individuals and raising awareness of the COVID-19 vaccine.

• Texas Health Sexual Assault Nurse Examiner Program:

The Sexual Assault Nurse Examiner (SANE) program provides compassionate and comprehensive care for patients who have experienced sexual assault. Part of the SANE department is the Safety and Well-Being Prevention Program (SWBPP) which offers violence prevention education, awareness and professional development programs to schools, businesses, and community organizations across the system. SWBPP focuses on protective and risk factors that bring awareness to violence. Topics of the classes include dynamics of a healthy relationship, teen dating violence, digital abuse and web safety, human trafficking awareness, bystander intervention training, gender socialization and violence, awareness training for parents, trauma informed response, sexual assault, and complexities of child abuse among others. To date, SANE has delivered over 69 community presentations and outreach events to more than 2,672 individuals and provided clinical services to over 776 victims of sexual assault.

• Faith Community Nursing: Faith Community Nursing (FCN) is a system-wide program offered by Texas Health to link faith communities with health-related resources that focus on holistic care including body. mind, and spirit. Program emphasis is placed on prevention and wellness through education, coaching, advocacy, and coordination of healthcare. Through

the strong relationships with faith organizations (churches, synagogues, mosques), the FCN program can reach people outside of the traditional hospital or clinic setting to provide education and resources that help improve the health and well-being of individuals across North Texas. FCN promotes wellness, prevention, and wholeness before, during and after disease. The program also creates safe and sacred places for healing and advocates for compassion, mercy and dignity at Christian, Jewish and Muslim congregations. In 2021, the FCN program worked with 106 congregations (reaching 131,322 people) and 297 volunteer nurses and lay health promoters to serve communities across North Texas. Flu vaccinations were given to 5,180 uninsured and high-risk community members who may not otherwise have received preventative care. In addition, over \$1.7 million in health-related cost savings and avoidance was recorded by the congregations we work with. Savings included health care dollars and the cost to provide for social determinants of health. Due to COVID-19, FCNs also supported faith communities with consultation and implementation of infection prevention measures and COVID vaccine education and information. Additionally, the FCN team provided nursing leadership for five of the Texas Health COVID Vaccine Clinics that vaccinated thousands of North Texas residents



Blue Zones Project

Blue Zones Project is a community-led well-being improvement initiative that focuses on changing the environment around us to make healthy choices easier. In early 2019, Blue Zones Project work moved under the umbrella of North Texas Healthy Communities (NTHC), the community outreach arm of Texas Health that focuses on the delivery of community benefit through well-being improvement initiatives. NTHC continues to work to sustain Blue Zones Project's momentum while expanding support into high-need schools, faith communities, worksites and neighborhoods identified by Texas Health's CHNA.

During the pandemic, Blue Zones shifted its focus to address pandemic-related needs in underserved communities by distributing food, developing vaccination awareness campaigns, and promoting community vaccination clinics. Since the last CHNA, this program has engaged over 365 participating organizations and served over 95,000 individuals.

Community Feedback

The 2019 Texas Health Resources CHNA Reports and Implementation Strategies were made available to the public via the website https://www.texashealth.org/ community-engagement/community-health-improvement-chi/community-health-needs-assessment. In order to collect comments or feedback, a unique email was used: THRCHNA@texashealth.org. No comments had been received on the preceding CHNA via the email at the time this report was written.



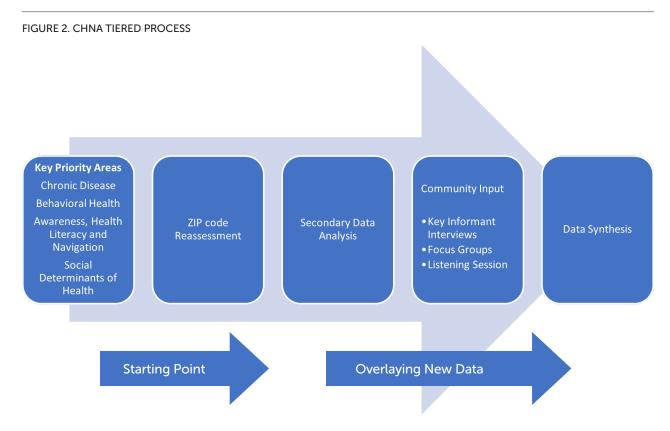
Methodology

Overview

Two types of data were used in this assessment: primary and secondary data. Primary data is data that have been collected for this community assessment. Primary data was obtained through focus groups and key informant interviews. Secondary data is health indicator data that has been collected by public sources such as government health departments.

Building on 2019 CHNA Process

For the 2022 CHNA process, Texas Health built on key findings and achievements from the 2019 CHNA process and Implementation Strategy. This process included over 463 ZIP codes within the Texas Health primary and secondary service areas. In Figure 2, Texas Health, with the support of five regional community councils, utilized primary and secondary data to narrow the geography down to 56 prioritized ZIP codes. These communities were experiencing disproportionate health outcomes in the areas of Chronic Disease, Behavioral Health and Awareness, and Health Literacy and Navigation.



Overview of 7IP Code Reassessment

The ZIP code reassessment included the Conduent HCI project team reviewing, analyzing, and synthesizing the Health Equity Index (formerly, SocioNeeds Index) and seven key indicators available for 20 counties (Collin, Comanche, Dallas, Denton, Eastland, Ellis, Erath, Henderson, Hood, Hunt, Johnson, Kaufman, Parker, Rockwall, Tarrant, Wise, Cooke, Somervell, Grayson, and Hamilton), which includes 463 ZIP codes that receives services through Texas Health hospitals and joint ventures. The following indicators were used to reassess and determine Texas Health priority ZIP codes for its 2022 cycle:

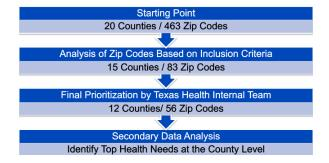
- Demographics
- Median household income
- Percent of uninsured adults
- Percent of people living below the poverty level (200 percent)
- Unemployment rate
- Percent receiving SNAP assistance
- Educational attainment for adults 25+ with a high school degree

Data were analyzed at the ZIP code level when available. Findings from the analysis were used to identify 15 counties and 83 priority ZIP codes for the 2022 CHNA process.

CHNA Process and Texas Health ZIP Code Prioritization

The CHNA process began with reviewing the fifteen counties and 83 ZIP codes. HCI analyzed the ZIP codes based on the HCI inclusion criteria and Texas Health review those data and ranks of the ZIP codes and the final prioritization list was created with 12 counties and 56 ZIP codes. Figure 3 illustrates how the 12 counties and 56 ZIP codes were identified.

FIGURE 3. METHODOLOGY OVERVIEW





Collin Region ZIP Codes Prioritization

The Collin Region is comprised of four prioritized ZIP codes: 75069, 75074, 75407 and 75442. The purpose of the deeper dive into the ZIP codes during this CHNA process was to purposefully identify areas of impact where place-based programs could be built, grown and replicated through investments. ZIP codes were ranked on perceived need and identified need per the Health Equity Index (a measure of socioeconomic need). The results yielded four ZIP codes from which four community impact ZIP codes were identified. An extensive data review and data gathering, including key data indicators were conducted in these areas. The diagram in Figure 4 summarizes the overall ZIP code prioritization process for the 2022 CHNA.

FIGURE 4. COLLIN COUNTY ZIP CODE PRIORITIZATION

• 56 Texas Health ZIP Codes • 4 ZIP Codes Step 1

• 4 Collin County ZIP Codes Step 2

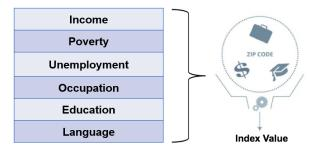
Step 3

• 4 Texas Health Community **Impact ZIP Codes**

Health Equity Index

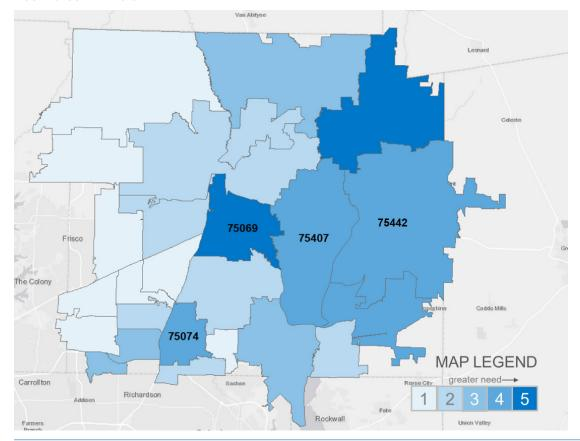
Figure 5 is an illustration of the HEI (formerly, SocioNeeds® Index) process which incorporates estimates for six different social and economic determinants of health that are associated with poor health outcomes. The data, which cover income, poverty, unemployment, occupation, educational attainment, and linguistic barriers, are then standardized and averaged to create one composite index value for every ZIP code in the United States. The areas must have a population of at least 200. ZIP codes have index values ranging from zero to 100, where higher values are estimated to have the highest socioeconomic need and are correlated with poor health outcomes including preventable hospitalizations and premature death.

FIGURE 5. HEALTH EQUITY INDEX



The map in Figure 6 highlights HEI values for ZIP codes across Collin County. Darker shades of blue indicate a higher index value and thus higher levels of need within those ZIP codes. As shown in Table 1, 75069 has one of the highest HEI values for the County.

FIGURE 6: COLLIN REGION HEI MAP



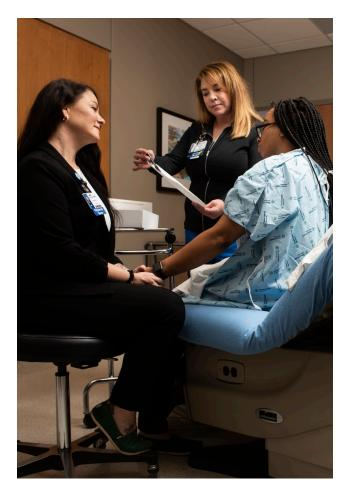


TABLE 1. HEI VALUES FOR PRIORITIZED ZIP CODES

COUNTY	ZIP CODE	HEI VALUE
Collin	75069	56.6
	75074	43.7
	75407	40.4
	75442	35.4

Demographics

The following section explores the demographic profile of the Texas Health Collin Region service area. It is important to understand the demographics of a community because it can significantly impact its health profile. Communities are becoming more diverse with different races and ethnicities, gender identities, ages, and socioeconomic groups. Each component has its own unique needs and requires varied approaches to health improvement efforts³. All demographic estimates are sourced from American Community Survey one-year (2019) or five-year (2015-2019) estimates unless otherwise indicated.



3. National Academies Press (US); 2008. Institute of Medicine (US) Roundtable on Health Disparities. Challenges and Successes in Reducing Health Disparities: Workshop Summary, https://www.ncbi.nlm.nih.gov/books/NBK215371/ DOI: 10.17226/12154

Population

According to the U.S. Census Bureau's 2015-2019 American Community Survey, the Collin Region had a combined population of 1,034,730. Table 2 below shows the population breakdown for the prioritized ZIP codes within the Collin Region. ZIP code 75074 is the most heavily population prioritized ZIP code in the region.

TABLE 2: POPULATION ESTIMATED FOR PRIORITIZED ZIP CODES IN THE COLLIN REGION

COUNTY	ZIP CODE	TOTAL POPULATION ESTIMATE
Collin	75069	37,892
	75074	52,259
	75407	17,978
	75442	9,308

Age

As shown in Figure 7, 25.6 percent of Collin County is under 18 years old. The Collin Region has a similar proportion of residents under 18 compared to the state (25.5 percent) and a higher proportion compared to the nation (22.3 percent).

Figure 8 illustrates that 11.3 percent of the population in Collin County are adults over the age of 65. Collin County has a smaller proportion of older adults compared to the State of Texas (12.9 percent) and the U.S. (16.5 percent).

Figure 9 shows that Collin County has a smaller proportion of residents under five years old (6.1 percent) compared to Texas (6.9 percent) and a similar proportion compared to the U.S. (6.0 percent).



FIGURE 7. POPULATION UNDER 18

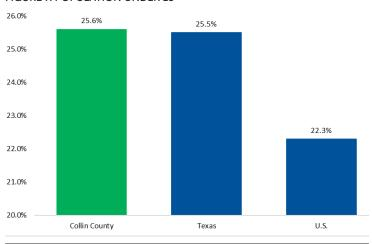


FIGURE 8. POPULATION OVER 65

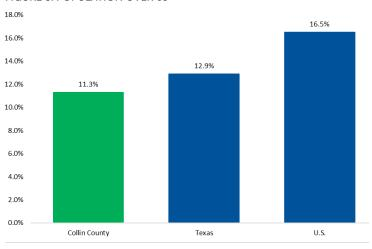
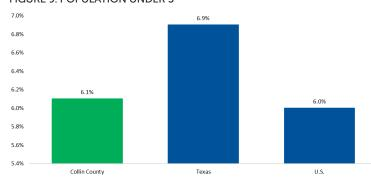


FIGURE 9. POPULATION UNDER 5



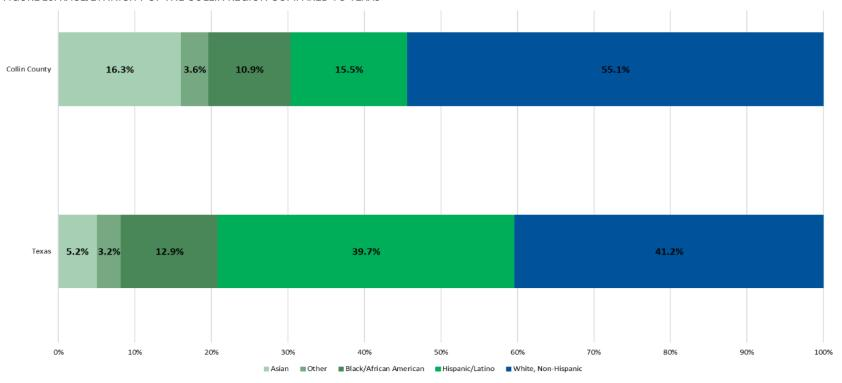
Race/Ethnicity

The race and ethnicity composition of a population are important in planning for future community needs, particularly for schools, businesses, community centers, health care and childcare. Race and ethnicity data are also useful for identifying and understanding disparities in housing, employment, income, and poverty.

Figure 10 shows the racial composition of residents in the Collin Region. Collin County has a racial composition with 55.1 percent of residents identifying as White, Non-Hispanic; 15.5 percent as Hispanic or Latino (of any race); 10.9 percent as Black or African American; 16.3 percent as Asian; and 3.6 percent as American Indian and Alaska Native, Native Hawaiian and Other Pacific Islander. "Some other race", or "Two or more races".



FIGURE 10. RACE/ETHNICITY OF THE COLLIN REGION COMPARED TO TEXAS



Language

Language is an important factor to consider for outreach efforts in order to ensure that community members are aware of available programs and services.

FIGURE 11. POPULATION (5+) THAT SPEAKS A LANGUAGE OTHER THAN ENGLISH AT HOME

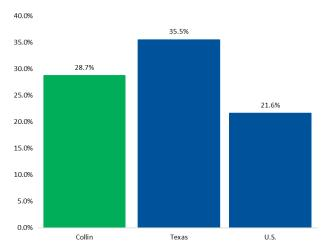


Figure 11 shows the proportion of residents in the Collin Region who speak a language other than English at home. Collin County has a lower percentage of residents who speak a language other than English at home compared to the state of Texas (35.5 percent). As shown in Table 3, ZIP code 75074 has the largest proportion of residents who speak a language other than English at home (45.7 percent). Furthermore, 32 percent of the population in ZIP code 75074 speak Spanish at home. This is an important consideration for the effectiveness of services and outreach efforts, which may be more effective if conducted in languages other than English alone.


TABLE 3. POPULATION (5+) WHO SPEAKS A LANGUAGE OTHER THAN ENGLISH AT HOME

COUNTY	ZIP CODE	PERCENT POPULATION THAT SPEAKS A LANGUAGE OTHER THAN ENGLISH AT HOME	PERCENT POPULATION THAT SPEAKS SPANISH AT HOME
Collin	75069	33.9%	31.5%
	75074	45.7%	32.0%
	75407	24.8%	22.2%
	75442	16.5%	15.6%

As shown in Table 4, ZIP code 75074 in Collin County has larger portions of their populations who have difficulty speaking English at home (11.3 percent).

TABLE 4. POPULATION (14+) WITH DIFFICULTY SPEAKING **ENGLISH BY ZIP CODE**

COUNTY	ZIP CODE	PERCENT POPULATION WITH DIFFICULTY SPEAKING ENGLISH	
Collin	75069	8.2%	
	75074	11.3%	
	75407	4.6%	
	75442	2.0%	



Social and Economic Determinants of Health

This section explores the economic, environmental, and social determinants of health in the Collin Region's service area. Social determinants of health are the conditions in which people are born, grow, work, live, and age, and the wider set of forces and systems shaping the conditions of daily life ⁴.



4. Office of Disease Prevention and Health Promotion. (2014). Healthy People 2020: Social Determinants of Health. Retrieved from Healthy People 2020: https://www.healthypeople.gov/2020/topics-objectives/topic/social-determinants-of-health

Income

Median household income reflects the relative affluence and prosperity of an area. Areas with higher median household incomes are likely to have a greater share of educated residents and lower unemployment rates. Those with greater wealth are more likely to have higher life expectancy and reduced risk of a range of health conditions including heart disease, diabetes, obesity, and stroke. Poor health can also contribute to reduced income by limiting one's ability to work.5

FIGURE 12. MEDIAN HOUSEHOLD INCOME

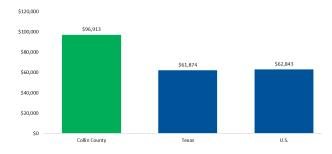


Figure 12 shows the median household income of Collin County is \$96.913. Collin County has a higher median household income than both the state of Texas (\$61,874) and the U.S. (\$62,843).

- 5. Robert Wood Johnson Foundation, Health, Income, and Poverty. https://www.rwjf.org/en/library/research/2018/10/ health--income-and-poverty-where-we-are-and-what-couldhelp.html
- 6. Office of Disease Prevention and Health Promotion. "Poverty | Healthy People 2020." Healthypeople.gov, 2014, www. healthypeople.gov/2020/topics-objectives/topic/socialdeterminants-health/interventions-resources/poverty.

Poverty

The Census Bureau sets federal poverty thresholds every year and varies by size of family and ages of family members. A high poverty rate is both a cause and a consequence of poor economic conditions. A high poverty rate indicates that local employment opportunities are not sufficient to provide for the local community. Through decreased buying power and decreased taxes, poverty is associated with lower quality schools and decreased business survival 6

Figure 13 shows the percentage of people living below the poverty level for the Collin Region (6.3 percent). Collin County's value is lower than the state of Texas value (14.7 percent) and the U.S. value of (13.4 percent).

Figure 14 shows the percentage of people living below the poverty level by race/ethnicity for Collin County. People identifying as Other race or Hispanic/Latino have the highest poverty rates in Collin County.

FIGURE 13. PEOPLE LIVING BELOW POVERTY LEVEL

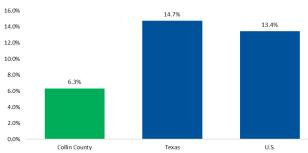
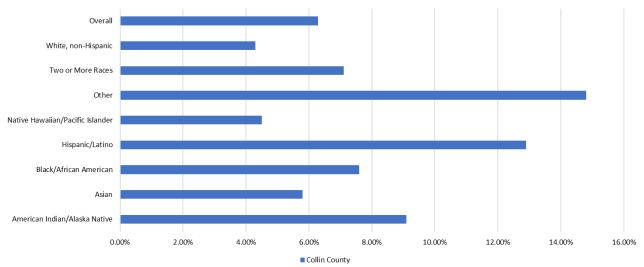


FIGURE 14. PEOPLE LIVING BELOW POVERTY LEVEL BY RACE/ETHNICITY



Food Insecurity

The Supplemental Nutrition Assistance Program (SNAP) is a federal assistance program that provides low-income families with electronic benefit transfers (EBTs) that can be used to purchase food. The goal of the program is to increase food security and reduce hunger by increasing access to nutritious food.⁷

FIGURE 15. HOUSEHOLDS WITH CHILDREN RECEIVING **SNAP**

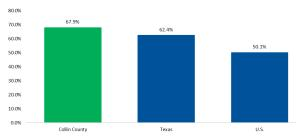


Figure 15 shows the percentage of households with children under 18 years old receiving food stamps/ SNAP benefits. Collin County (67.9 percent) is slightly higher than both the Texas state value (62.4 percent) and the U.S. value (50.1 percent).

- 7. USDA. "Supplemental Nutrition Assistance Program (SNAP) USDA-FNS." Usda.gov, 2018, www.fns.usda.gov/snap/ supplemental-nutrition-assistance-program
- 8. U.S. Department of Health and Human Services, Healthy People 2030. https://health.gov/healthypeople/objectivesand-data/social-determinants-health/literature-summaries/ employment

Unemployment

The unemployment rate is a key indicator of the local economy. Unemployment occurs when local businesses are not able to supply enough appropriate jobs for local employees and/or when the labor force is not able to supply appropriate skills to employers. A high rate of unemployment has personal and societal effects. During periods of unemployment, individuals are likely to feel severe economic strain and mental stress. Unemployment is also related to access to health care, as many individuals receive health insurance through their employer. A high unemployment rate places strain on financial support systems, as unemployed persons qualify for unemployment benefits and food stamp programs.8

FIGURE 16. UNEMPLOYED WORKERS IN CIVILIAN LABOR **FORCE**

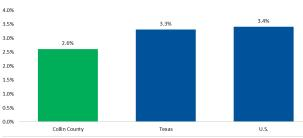


Figure 16 shows the percentage of unemployed workers in the civilian labor force. The percentage in Collin County (2.6 percent). is lower than both the state of Texas value (3.3 percent) and the U.S. value (3.4 percent).



Education

Graduating from high school is an important personal achievement and is essential for an individual's social and economic advancement. Graduation rates can also be an important indicator of the performance of an educational system. Having a bachelor's degree opens career opportunities in a variety of fields and is often a prerequisite for higher-paying jobs.⁹

FIGURE 17. PEOPLE 25+ WITH A HIGH SCHOOL DEGREE OR HIGHER

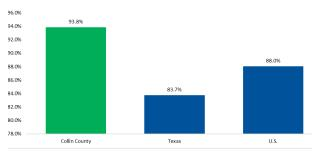


Figure 17 shows the percentage of People 25 Years or Older with a High School Degree or Higher. Collin County (93.8 percent) has a higher percentage than both the state of Texas value (83.7 percent), and the U.S. value (88.0 percent).

FIGURE 18. PEOPLE 25+ WITH A BACHELOR'S DEGREE OR HIGHER

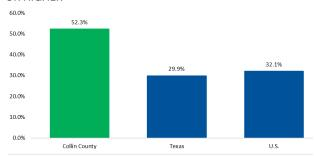


Figure 18 shows the Percentage of People 25 Years or Older with a Bachelor's Degree or Higher. Collin County (52.3 percent) has a higher percentage than the state of Texas value (29.9 percent) and the U.S. value (32.1 percent).

HEAITH SAIR SOUTHWE WASH YOUR

Transportation

Lengthy commutes cut into workers' free time and can contribute to health problems such as headaches, anxiety, and increased blood pressure. Longer commutes require workers to consume more fuel, which is both expensive for workers and damaging to the environment.

FIGURE 19. MEAN TRAVEL TIME TO WORK (MINUTES)

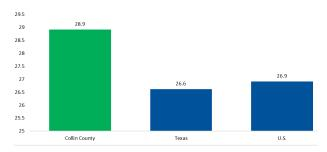


Figure 19 shows the mean travel time to work for Collin County (28.9 minutes). Collin County residents have a longer commute than Texas residents overall (26.6 minutes) and Americans overall (26.9 minutes).

- 9. Robert Wood Johnson Foundation, Education and Health. https://www.rwjf.org/en/library/research/2011/05/education-matters-for-health.html
- 10. Hoehner, Christine M., et al. "Commuting Distance, Cardiorespiratory Fitness, and Metabolic Risk." American Journal of Preventive Medicine, vol. 42, no. 6, June 2012, pp. 571–578, 10.1016/j.amepre.2012.02.020.
- 11. Shapiro RJ, H. K. (2002). Conserving energy and preserving the environment: The role of public transportation. *American Public Transportation Association*.

Primary Methodology

Community Key Informant Interviews

Key informant interviews (KIIs) were conducted with leaders and staff from organizations that provide services directly to the community and officials that represent governmental and non-governmental entities. Interviewees invited to participate were recognized as having expertise in public health, special knowledge of community health needs, representing the broad interests of the community served by the hospital, and/or being able to speak to the needs of medically underserved or vulnerable populations.

Forty-one individuals from all Texas Health Regions agreed to participate as key informants. The list on the right represent organizations that participated in the interviews.

The 41 KIIs took place from October 2021 through March 2022 across all five regions. Each of the 41 interviews was conducted via web conference. The guestions focused on the interviewee's background and organization, the biggest perceived health needs and barriers of concern in the community, and the impact of health issues on the populations they serve. A list of the questions asked in the KIIs can be found in Appendix B.

The carrie and personal and per	
Struck St	
	ı
	F

Alzheimer's Association	Lewisville ISD
Arlington Police Department	Literacy Achieves
	Mansfield Mission Center
Austin City Center	
Bohan Farms	Meadowbrook Poly UMC
Branch Baptist Church	Mission Oak Cliff
Children's Advocacy Center for North Texas	North Texas Behavioral Health Authority
Christian Help Center	Paluxy River Children's Advocacy Center
City of Ennis	Parker County Center of Hope
Cleburne Fire Department	Rockwall County
Collin County Mental Health Mental Retardation Center	SafeHaven of Tarrant County
Community Lifeline Center	Safer Dallas, Better Dallas
Cooper Street YMCA	Senior Connect
Cornerstone Assistance Network	TAPS Transportation
Cross Timbers Family Services	Tarrant Community Center
Dallas Area Rape Crisis Center	Tarrant County College
Dallas Foundation	Texas Department of State Health Services
Eastside Ministries	Texas Health Community Impact Board
Erath County Extension	Texas Health Hospital Rockwall
Johnson County Family Crisis Center	Wise County
Lakepointe Church	YMCA Tarrant

Key Informant Analysis Results

Transcripts captured during the KIIs were uploaded to the web-based qualitative data analysis tool, Dedoose¹³. Interview excerpts were coded by relevant topic areas and key health themes. The approach used to assess the relative importance of the needs discussed in the interviews included the frequency by which a topic was described by the key informant as a barrier or challenge, and the frequency by which a topic was mentioned per interviewee.

13. Dedoose Version 8.0.35, web application for managing, analyzing, and presenting qualitative and mixed method research data (2018). Los Angeles, CA: Sociocultural Research Consultants, LLC www.dedoose.com

Community Focus Groups

Texas Health and Conduent HCI conducted focus groups to gain deeper insight into perceptions, attitudes, experiences, or beliefs held by community members about their health. It is important to note that the information collected in an individual focus group is exclusive to that group and is not representative of other groups. A total of 19 virtual and in-person focus groups were conducted from November 2021 through May 2022. In the Collin Region, there were two focus groups conducted, one English-speaking group and one Spanish-speaking group. Table 10 shows the two focus groups completed, which included a total of 12 participants. Individuals recruited for focus groups included those who were living in and/or working in the Collin Region. The virtual and in-person focus group sessions lasted 60 minutes.

TABLE 10: COLLIN REGION FOCUS GROUP COMPLETED

NUMBER OF SESSIONS	FACILITATION LANGUAGE	TOTAL COMMUNITY PARTICIPANTS
1	English	8
1	Spanish	4

An array of residents and employees from the Collin Region provided insights when facilitators asked a series of nine questions to prompt discussion on top community health issues, barriers/challenges to health, and the impact of COVID-19. Facilitators recorded the sessions and notes from the focus groups and uploaded them to the web-based qualitative data analysis tool, Dedoose. Focus group transcripts were coded using a pre-designed codebook, organized by themes, and analyzed for significant observations. The relative importance of health and/or social need was determined, in part, by the frequency of the topic or issue discussed across all three focus groups.

The following top themes emerged from the Collin Region analysis of the transcripts:

TABLE 11: KEY INFORMANT INTERVIEWS & FOCUS GROUP THEMES — COLLIN REGION

TOP HEALTH CONCERNS/ISSUES	SOCIAL DETERMINANTS OF HEALTH	IMPACTED POPULATIONS
Healthcare Access and Quality: Lack of providers specifically bilingual; transportation barriers; technological barriers with scheduling appointments;	Economic instability/ employment/living in poverty	Low-income families Rural communities with access to health facilities
lack of focus on access to preventative care; financial barriers—lack of insurance/underinsured, high deductibles, all consequential as people delay care; difficulties navigating health system, where to find care; affordable childcare barriers—prohibits access to care, difficult to find transportation to	Food insecurity (food deserts) Housing Lack of or limited insurance	Migrant/Immigrant/Refugee/ Undocumented populations: fear of government in seeking care/services
doctor's visits for entire family Mental Health & Mental Disorders: Substance abuse increases; unhealthy coping habits leading to worse outcomes; stigma & cultural barriers; jail diversion for minor/low level offenses tied to mental illness	Language barriers Transportation Child care barriers	People experiencing homelessness People experiencing mental health crisis
Nutrition & Healthy Eating: Inequitable access to healthy food COVID-19 Impact: Delay in care, access to healthcare, mental health/substance abuse,		Low-income families/groups that don't qualify for Medicaid "coverage gap" (make too much money to qualify for Medicaid, but cannot afford
misinformation/mistrust in healthcare system and politization of the pandemic		private insurance)



Listening Session


Texas Health and Conduent HCI conducted an online survey with key community stakeholders to capture quantitative data in relation to Texas Health 2019 CHNA and Implementation Plan. HCI hosted a follow-up virtual discussion with the stakeholders to capture qualitative insights and feedback. Texas Health identified the community partners and extended the invitations for this discussion. Because health and wellness can be influenced by environmental matters existing outside of health care, a wide variety of community partners were invited to participate in the listening session. The main goal of the listening session was to determine opportunities to strengthen collaborations within the communities served by Texas Health Resources Health System.

A total of 13 participants completed the online survey and two attended the follow-up session. Table 12 lists the 13 organizations who participated in the Listening Session for all Texas Health Regions and provide direct services in the Dallas/Fort Worth area. In Collin County, 38.46 percent of the organizations provide direct services to the community.

Invited community leaders were from the following sectors: education, non-profit, philanthropy, for-profit, and healthcare. At the virtual session, participants provided facilitators with additional feedback when asked questions about the results of the survey, what Texas Health was doing well, areas of opportunities in the priority areas, and what Texas Health could do to improve the awareness of the CHNA to partnering organizations and the community. Appendix B provides the detailed results of the listening session.

TABLE 12: LISTENING SESSION ORGANIZATIONS—ALL REGIONS

Alzheimer's Association	Lakepointe Church
Assistance Center of Collin County	LVTRise
Catholic Diocese of Fort Worth	STAR Council
CitySquare	Stephenville Medical and Surgical Clinic
Collin College	University of Texas at Arlington
Eastside Ministries	YMCA



Prioritization Process

Initial ZIP Code Prioritization

To identify high-need ZIP codes within and outside the Texas Heath service area and to narrow the focal area from 463 ZIP codes across 12 counties to 83 ZIP codes, then to 56 ZIP codes, Texas Health utilized the SocioNeeds® Index as well as other socio-demographic data and key health indicators. Of the 56 ZIP codes across the 12-county area that were considered, four of them were identified as high-priority ZIP codes and community impact ZIP codes from the Collin Region.

FIGURE 24. TEXAS HEALTH RESOURCES 2022 CHNA PRIORITIZATION PROCESS

May 2021

- ZIP code reassessment
- 463 ZIP codes analyzed considering socioeconomic data resulting in intital prioritization
- 83 ZIP codes selected and additional social determinants of health and key health indicators considered for further prioritization



June-September 2021

- Narrowed to 56 ZIP codes
- Secondary Data Analysis Results
- Data with included Social Determinants of Health and public health records and relevant indicators
- 56 ZIP codes narrowed down by region and community impact ZIP codes identified



October 2021–May 2022

- Key informant interviews and focus groups were conducted and completed using community impact ZIP codes
- Findings from key informant interviews and focus groups were presented to regional leadership councils



June 2022

 Final prioritization process considered qualitative and quantitative results in four high-need ZIP codes and four Texas Health Community Impact ZIP codes

Prioritization Results

Texas Health recognizes the role that systems can play in addressing social determinants of health as well as their impact on health outcomes across a broader community. Social determinants were intentionally considered as part of the data collection process to determine which social determinants of health are present in the community and how they contribute to prioritized health needs. By pinpointing specific ZIP codes to address the social determinants of health that often result in conditions such as chronic disease and premature death, Texas Health is striving to generate community-driven, collaborative solutions that break down traditional silos and address the clinical and social needs of individuals living in North Texas.



Prioritization to Final 7IP Codes and Health Priorities

In addition to considering the cumulative results of the quantitative and qualitative data collected throughout the CHNA process, Texas Health selected ZIP codes in each region based on criteria that included: 1) availability of resources, 2) availability of partners, 3) community readiness, 4) impact opportunity and 5) health needs in one or more of the prioritized health areas. In this region, four ZIP codes that were chosen were 75069, 75074, 75407 and 75442 in the Collin Region. Each of the ZIP codes identified fall within Texas Health's service area. In addition to narrowing down the focus geographically based on evidence and the criteria mentioned above. Texas Health worked with the Texas Health Community Impact Leadership Council for the Collin Region in selecting issues that fell within the prioritized health areas of Awareness, Health Literacy and Navigation, Behavioral Health, or Chronic Disease. They also considered any social determinants of health that may contribute to these issues Based on these considerations the Texas Health Community Impact Leadership Council for the Collin Region elected to focus on Access to Healthcare and Quality of Care. Behavioral Health, and Social Determinants of Health across all ZIP codes. Table 13 summarizes the Health Priority Areas within each 7IP code

TABLE 13. HEALTH PRIORITY AREAS IN THE COLLIN REGION

COUNTY	ZIP CODE	HEALTH PRIORITY AREA
Collin	75069	Access to Healthcare and
	75074	Quality of Care
	75407	Behavioral Health
	75442	Social Determinants of Health

Health Priority Areas

The following section summarize each of the focus areas for the Collin Region and provides primary data and information gathered through the 2022 CHNA focus groups and KIIs.

Access to Healthcare

Access to Healthcare was selected as a priority area for the Collin Region. Healthcare access and quality is the connection between people's access to care, understanding of health services, and their own health¹⁴. Access to healthcare services was identified as a top concern in Collin County KIIs and focus groups. One of the most common problems in gaining access to health services was lack of transportation. Some barriers identified in the primary data collection are listed below.

Barriers

- Delaying care as many families have avoided hospitals/medical facilities because of fear of exposure to COVID-19
- Limited low-cost or free healthcare resources
- Population most effected is the uninsured. About 30 percent of adult population is eligible leaving 70 percent uninsured.
- Ongoing issues where people are not getting treatment for existing conditions or are unaware of chronic health conditions they may have (i.e. diabetes, hypertension)
- Lack of transportation

14. Centers for Disease Control and Prevention (2022). About Social Determinants of Health (SDOH)

Behavioral Health/Mental Health

Mental Health and Behavioral Health are terms used in a spectrum of health conditions which are each distinct yet often co-occurring and overlapping. Mental Health was identified as a top health concern impacting the Collin Region communities by key informants and focus group participants. Mental health was discussed throughout a variety of health issues. Some challenges/ barriers are listed below

Barriers

- Lack of mental health education
- Lack of awareness among state officials of the need for healthcare professionals, mental health professionals
- Lack of trained social workers, multilingual speakers, aside from just English/Spanish speakers

Mental Health: HCI's Mental Health Index

It is important to note that Mental Health can be affected by a variety of socioeconomic factors including income, social support, socioeconomic status, gender identity, disability status, and stress caused by structural racism and other systemic barriers¹⁶. Conduent's Mental Health Index (MHI) is a measure of socioeconomic and health factors correlated with self-reported poor mental health. ZIP codes have index values ranging from zero to 100, where higher values are estimated to have the highest socioeconomic need and are correlated with poor health outcomes including preventable hospitalizations and premature death. Based on the MHI, in 2021, ZIP codes are ranked based on their index value to identify the relative levels of need, as illustrated by the map in Figure 25 and Table 14. The ZIP code with the greatest need in this region is ZIP code 75069. The Mental Health Index can be used in addition to the data shown below to help direct mental health resources within the region.

FIGURE 25: COLLIN REGION: MENTAL HEALTH INDEX

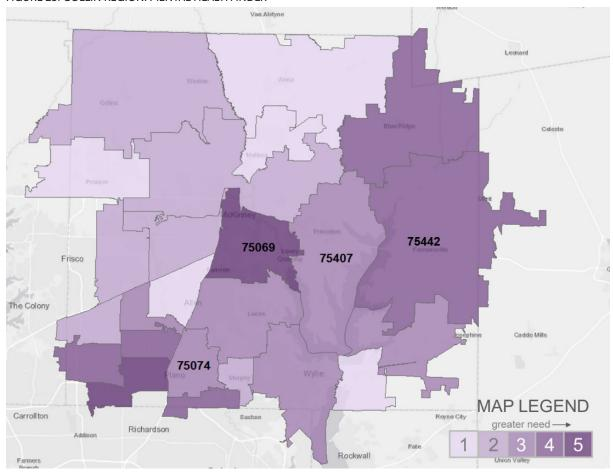


TABLE 14: COLLIN REGION PRIORITIZED ZIP CODES: MENTAL HEALTH INDEX VALUES

COUNTY	ZIP CODE	MHI VALUE
Collin	75069	54.7
	75074	22.5
	75407	18.4
	75442	26.0

- 15. MentalHealth.gov. (2022). Mental Health and Substance Use Co-Occurring Disorders
- 16. World Health Organization. (2014). Social Determinants of Mental Health. Geneva: WHO. https://apps.who.int/iris/bitstream/ handle/10665/112828/9789241506809_eng.pdf

Social Determinants of Health

There were various Social Determinants of Health (SDOH) identified as top health concerns in the Collin Region. Lack of transportation, food insecurity/food accessibility (food deserts), and language barriers were among the top socioeconomic needs. Challenges and barriers were discussed amongst the key informant and focus group participants and are listed below.

TABLE 15. SDOH CHALLENGES AND BARRIERS IN THE COLLIN REGION

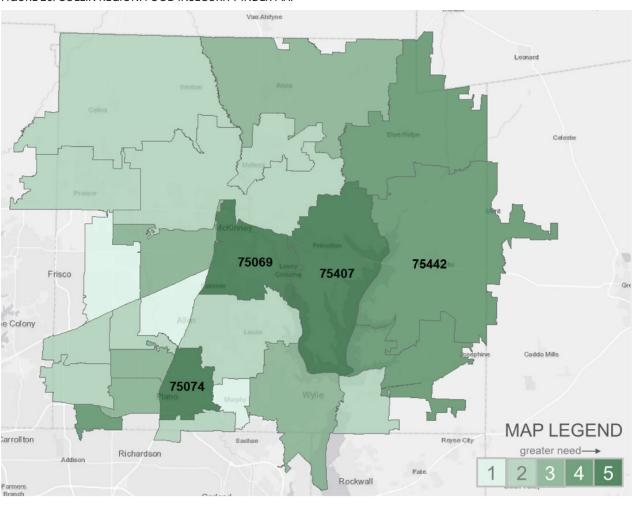
LACK OF TRANSPORTATION	FOOD INSECURITY/ FOOD ACCESSIBILITY	LANGUAGE BARRIERS
Disabled populations without access to transportation	Many communities (rural) are food deserts-difficult to buy affordable- good quality, fresh food	Lack of multicultural professionals
Individuals not able to drive to follow-up appointments	Healthy food is expensive. Low income families not able to afford healthier food	Lack of educational information in Spanish and other languages

Conduent's Food Insecurity Index (FII) estimates areas of low food accessibility correlated with social and economic hardship. In this index, ZIP codes are ranked based on their index value to identify the relative levels of need, as illustrated by the map in Figure 26. All prioritized ZIP codes are identified as experiencing the lowest food accessibility in the County.

TABLE 16: FII FOR PRIORITIZED ZIP CODES

COUNTY	ZIP CODE	FII VALUE
Collin	75069	50.2
	75074	39.9
	75407	43.8
	75442	42.6

FIGURE 26. COLLIN REGION: FOOD INSECURITY INDEX MAP



Data Limitations

Conduent HCI made substantial efforts to comprehensively collect and analyze data for this assessment. Although there is a wide range of health and health-related areas, there may be varying scope and depth of secondary data indicators and findings within each topic. Data sources do not all function, analyze and categorize information the same way, which may lead to variations in results.

Secondary Data

When analyzing secondary data, some health topic areas have a robust set of indicators, while others may have a limited number of indicators available. Population health and demographic data are often delayed in their release, so data is presented for the most recent years available for any given data source. There is also variability in the geographic level at which data sets are available from census tracts or ZIP codes to statewide or national geographies. Whenever possible, the most relevant localized data is reported. Some datasets are not available for the same time span or at the same level of localization due to variations in geographic boundaries, population sizes, and data collection techniques. The Index of Disparity, used to analyze the secondary data, is also limited by the availability of subpopulation data from the data source. In some instances, there was no subpopulation data for indicators, while a select number of race/ethnic groups had minimal values.



Opportunities for On-Going Work and Future Impact

While identifying solutions, barriers and disparities are critical components in assessing the needs of a community, it is equally important to understand the social determinants of health and other upstream factors that influence a community's health as well. The challenges and barriers faced by a community must be balanced by identifying practical, community-driven solutions. These factors come together to inform and focus strategies to positively impact a community's health. The following section outlines opportunities for on-going work in the Collin Region, as well as potential for future impact.



Solutions

Advocacy

- More advocacy with state legislators to bring greater awareness that healthcare workers are underfunded
- Support for Medicaid funded/state funded detox/ residential programs (specific criteria to meet in order to contract/use state funds from substance abuse block grants)
- Increased Medicaid rates: currently the pay is \$8.76/hour

Partnerships / Community Presence

- More opportunities for dialogue that include people that are not all at CEO level from workforce/at community level to harvest great ideas and brainstorm
- Too much territorialism: Texas Health can be catalyst to opening conversation & collaboration amongst nonprofits
- Partnership with Collin County Mental Health Mental Retardation Center to host onsite primary care clinics
- Partnering for health fair type events at Branch Baptist Church
- Expand Texas Health ability to support partnering/ systematic approaches to establish infrastructure/ processes i.e. common intake system "taking professional knowledge at institutional level and creating programs to operate at community level"

Community Education

- Teach the community on how to be healthy: community classes on how to exercise, healthy eating practices, how to get mental health care
- Improving community awareness
- More mental health education

Funding

- Unrestricted funding to distribute amongst varying and specific need
- One Heart McKinney initiative will need funding assistance: community wide efforts to respond to/recover from COVID-19 and is working to create a virtual network, starting with a common intake system.

Disparities and Barriers

Significant community health disparities were assessed in both the primary and secondary data collection processes as described in the Social and Economic Determinants of Health section of this report. Other potential disparities in the Collin Region include adults 65+ receiving preventative services, adults 65+ with disabilities. and incidence rates (the number of new cases of a disease divided by the number of persons at risk for disease) of chronic conditions in the Medicare population. Identifying these data driven disparities at the regional level helps to identify the social and economic disparities that are important to consider during prioritization and will inform future efforts as well. Barriers to health and well-being that community leaders and residents raised across the primary data sources reinforced the findings in the secondary data disparities analysis. The primary barriers included:

- Delay in care/access to healthcare
 - » Delaying care as many have avoided hospitals/medical facilities because of fear of exposure
 - » Population most effected is the uninsured
- Mental Health/Substance Abuse
 - » Depression, anxiety, bipolarism, and PTSD have worsened due to isolation and continued fear of exposure
 - » Children did not receive intervention and mental health services normally provided at schools
- Misinformation/mistrust in healthcare system
 - » Affects access to care as people are reluctant to trust hospitals/healthcare system
 - » Many people do not believe COVID-19 is real and this has negative outcomes for the community
 - » Misinformation from news, social media. political figures

While there may be resources and services available, they are predominantly centralized, and access is challenging in certain areas. The disparities and challenges highlighted in this section should be viewed as opportunities for impact, which can be integrated within the work Texas Health has initiated. These areas of opportunity will be considered for future investments, collaborations and strategic plans, moving Texas Health closer towards our goal of building healthier communities



COVID-19 Snapshot

COVID-19 Community Impact Timeline

COVID - 19

March 4th, 2020

First reported positive test result in Texas.

March 19th, 2020

To encourage people to stay home and reduce the spread of COVID-19, Texas Governor issues executive orders limiting large social gatherings; prohibiting people from eating/drinking at bars, restaurants, food courts, or visiting gyms/massage parlors; prohibiting visitation to nursing homes/retirement /long-term care facilities unless to provide critical assistance; temporary closure of schools.

December 2019

First reported case of a new novel coronavirus reported in the Wuhan Provence of China and relayed to the World Health Organization (WHO).

March 13th, 2020

State of Disaster In Texas Due To COVID-19 declared by Texas's governor.

March 20th, 2020

Texas Health Resources postpones elective and non-essential surgeries and procedures including non-essential patient care.

April 17th, 2020

Governor Abbott issues an executive order establishing the Governor's Strike Force to Open Texas.

Sources

https://www.who.int/ https://gov.texas.gov https://www.businessinsider.com/coronaviruspandemic-timeline-history-major-events-2020-3

Introduction

At the time that Texas Health began its CHNA process, the state of Texas and the nation were continuing to deal with the novel coronavirus (COVID-19) pandemic. The process for conducting the assessment remained fundamentally the same. However, there were some adjustments made during the event to ensure the health and safety of those participating.

Pandemic Overview

On March 13, 2020, a U.S. national emergency was declared over the novel coronavirus outbreak first reported in the Wuhan Province of China in December 2019. Officially named COVID-19 by the World Health Organization (WHO), WHO declared COVID-19 a pandemic on March 11, 2020. To learn more about COVID-19 hospitalization, vaccinations, cases, and deaths in Texas, visit *The Texas Tribune*. Upon completion of this report in May 2022, the pandemic continued to be a health crisis across the United States and in most countries.

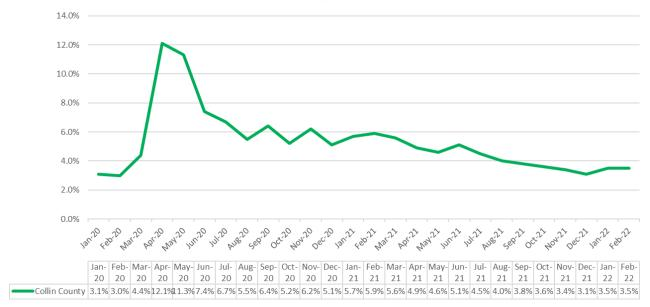
Community Insights

The CHNA project team looked for additional sources of secondary data and gathered primary data to provide a snapshot of the impact of COVID-19 on the Texas Health Resources Health System Service Area. This data was collected from October 2021 to May 2022. Findings are reported below.

Unemployment Rates

Collin County unemployment rates rose between March and April 2020 when stay-at-home orders were first announced. Illustrated in Figure 27 below, as counties began slowly reopening some businesses in late 2020, the unemployment rate gradually began to decrease. As of early 2022, unemployment rates have stabilized and are close to pre-pandemic rates. When unemployment rates rise, there is a potential impact on health insurance coverage and health care access if jobs that are lost include employer-sponsored healthcare.

FIGURE 25: UNEMPLOYED WORKERS IN CIVILIAN LABOR FORCE, JAN 2020 - FEB 2022





For current cases and deaths due to COVID-19 visit: https://dshs.texas.gov/coronavirus/AdditionalData.aspx

Collin Region Community Feedback

Both KIIs and focus group sessions included questions to capture insights and perspectives on the health needs of the Collin Region. Participants were specifically asked about the biggest challenges their households were currently facing during COVID-19.

Key Informant Interviews and Focus Group Input

Key informants and focus group participants were asked to identify those issues that were currently the biggest challenge for their households because of the COVID-19 pandemic. Data was collected between October 2021 and May 2022. Results below reflect both KIIs and focus group data combined.

COVID-19 Impact or Challenges

- Delay in care/access to healthcare
 - » Overall stress exacerbated chronic conditions (i.e. diabetes, cancer, hypertension)
 - » Unaffordable costs of medication (insulin), loss of insurance due to loss of jobs, language barriers (difficulty accessing services in Spanish)
 - » Existing health disparities exacerbated for already under-resourced communities (immigrants fearful of seeking healthcare, African Americans with comorbidities due to systemic racism in healthcare, low-income families)
- Mental Health/Substance Abuse
 - » Isolation accelerated health conditions in the elderly population (dementia, more falls, more anxiety)
 - » Mental toll of racism on Black/Brown communities
 - » Suicide increases amongst teenagers, and young Hispanic men



- » Minimal availability of affordable counseling resources, substance use disorder treatment
- » Increase in anxiety and depression with absence of healthy coping skills
- Violence/Abuse: domestic violence, gender-based violence intimate partner violence, child abuse
 - » Increase in the frequency and severity of violence leading to serious health consequences for women (issues with pregnancy, traumatic brain injury, death)
 - » Increase in gun violence
 - » Domestic violence transcends social class, but need for shelter intervention exists more amongst those who struggle with housing and are resource deprived
- Misinformation/mistrust in the healthcare system
 - » Affects access to care as people are reluctant to trust hospitals (misinformation from Facebook, radio and news sources), politicization of the pandemic

COVID-19 Socioeconomic Challenges

- Childcare: unaffordable daycare for families leads to inability to work (parents choosing between childcare or work)
- Technology/internet barriers
- Transportation
- Food insecurity/food accessibility: food deserts, rising cost of food
- Financial/economic impacts:
 - » Unemployment led to loss of health insurance/loss of income
 - » Low wage jobs do not offer benefits (health insurance)
- Housing:
 - » Loss of employment led to loss of income, which led to inability to keep up with rent/mortgage payment, led to evictions/displacement
 - » Lack of affordable options
 - » Increasing housing prices/rent without increase in wages

Recommended Data Sources

As local, state, and national data are updated and become available, these data can continue to help inform approaches to meeting existing and developing needs related to the pandemic. Recommended data sources are included below.

National Data Sources

- Center for Disease Control: https://www.cdc.gov/coronavirus/2019-ncov/php/open-america/surveillance-data-analytics.html
- Johns Hopkins Coronavirus Resource Center: https://coronavirus.jhu.edu/us-map
- NACCHO Coronavirus Resources for Health: https://COVID19-naccho.hub.arcgis.com/

 Feeding America (The Impact of the Coronavirus on Local Food Insecurity): https://www.feedingamerica.org/sites/default/files/2020-05/Brief_Local percent20Impact_5.19.2020.pdf

State Data Sources

Data and recommendations from the following websites are updated regularly and may provide additional information on the impact of COVID-19 in the state of Texas and the Texas Health Resources Health System regional service area.

- Texas Department of State Health Services: https://www.dshs.state.tx.us/coronavirus/
 - » Unemployment Rates: https://www.twc.texas.gov/news/texas-unemployment-rate-falls-59-percent-august
 - » Collin County Novel Coronavirus (COVID-19) History: https://www.collincountytx.gov/healthcare_services/ Pages/COVID_history.aspx

Looking Ahead

A total of 56 high-need ZIP codes were initially prioritized across the five Texas Health Regions and will continue to inform the work into the future. The purpose of the deeper dive into four community impact ZIP codes during this CHNA process was to purposefully identify areas of impact where place-based programs could be built, grown and replicated through investments. Although funding will be specifically allocated to the community impact ZIP codes, work outside of these ZIP codes will continue through other community impact programming. While this strategically focused work is being implemented, Texas Health will continue working with Texas Health Community Impact Leadership Council for the Collin Region to revisit data findings and community feedback in an iterative process. Additional opportunities will be identified to grow and expand existing work in prioritized community impact ZIP codes as well as implementing additional programming in new areas. These on-going strategic conversations will allow Texas Health to build stronger community collaborations and make smarter, more targeted investments to improve the health of the people in the communities we serve.



Conclusion

The CHNA for the Collin Region utilized a comprehensive set of secondary data indicators to measure the health and quality of life needs for the Collin Region's primary service area and beyond. Furthermore, this assessment was informed by input from knowledgeable and diverse individuals representing the broad interests of the community. Texas Health will review these priorities more closely during the Implementation Strategy development process and design a plan for addressing these prioritized need areas moving forward.

Texas Health invites your feedback on this CHNA report to help inform the next CHNA process. If you have any feedback or remarks, please send them to THRCHNA@texashealth.org



Appendices

The following support documents are shared separately on the Texas Health Resources Community Health Improvement Website at https://www.texashealth.org/community-health

- A. Methodology and Data Scoring Tables
- **B. Community Data Collection Tools**
- **C. Community Resources and Partners**

